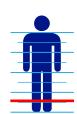
New York State Community Action Association • www.nyscommunityaction.org

Bronx County

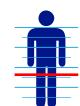
NYC Dept. of Youth & Community Development www.nyc.gov/html/dycd

Race & **Poverty**



White

African American



156 William Street NYC, NY 10038 212.442.6015

Department of Youth & Community Development

> **County Population:** 1,397,357

Population for whom poverty status is determined:

Overall

1,362,297

Population Under 18 361,386

Population 25 & Over 846,473

Population over 65 140.677

Living In Poverty

Individuals

30.4% 414,761

Children (Under 18)

42.8% 154.641

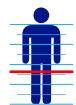
Adults 25+

24.9% 210,571

Senior Citizens 65+

23.9% 33,574





Hispanic/Latino

23.5% (69,648) 27.5% (127,594) 36.6% (271,432)



Education & Poverty

Adult Population 25+ - 846,473



High School Diploma

27.8% (235,469)

24.8% (58,508) Living in Poverty

Associate Degree

24.2% (204,568)

18.7% (38,339) Living in Poverty

Bachelors Degree (Or higher)

17.8% (150,843)

10.1% (15,288) **Living in Poverty**



Employment & Poverty

0.6% Unemployment

Median Income \$28,923

1 Adult, 1 Child

Household

\$51,357

Median Income w/High School Diploma \$24,242

Living Wage for

Hourly Wage for FMR, 2 BR **Apartment**

\$28.35

Health



Unemployed

32.5%



Lunch Program

Eligible Children 76%

Gender & Poverty **High School Diploma**

Only



Median

Income

\$26,762



Median Income

\$21.257

Female Head of Household w/children living in Povertv

US Poverty Rate: 15.7% • NYS Poverty Rate: 15.6%